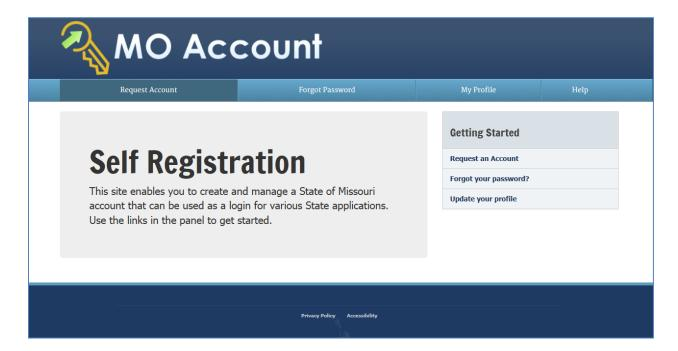
STEP 1: Create a MoLogin Account

Prior to claiming your license in the new ATC Online System, you must register for a State of Missouri account.

To begin the registration, click this link https://apps1.mo.gov/moaccount/

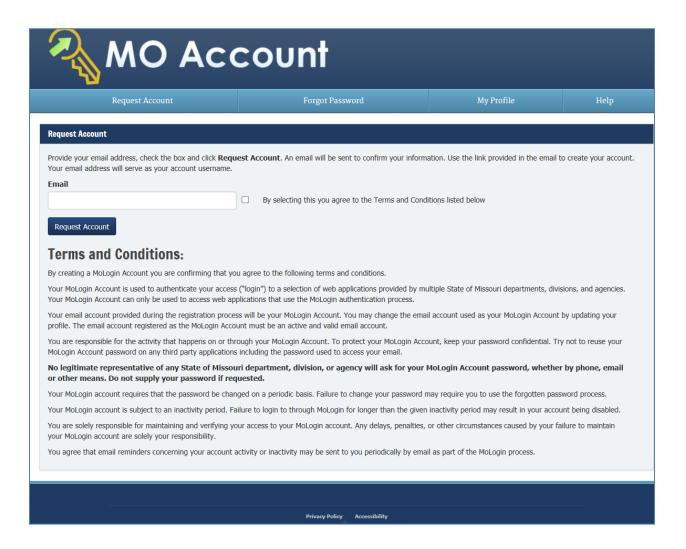
This page will display →



Under **Getting Started** on the right-hand panel, click on **Request an Account**.

Follow the instructions on the page to complete the process.

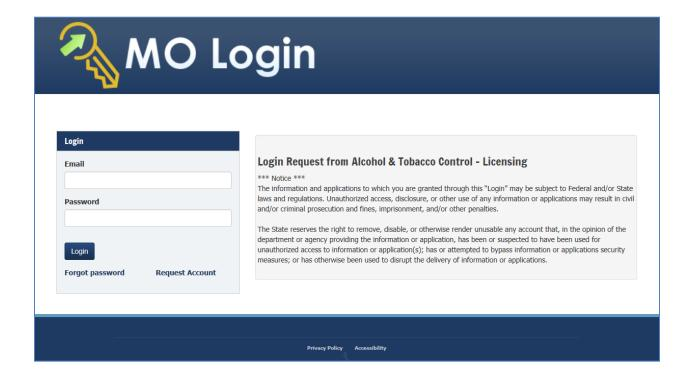
This page will display →



Once you have obtained your MoLogin Account credentials, you are ready to access the ATC Online System via this link: https://apps1.mo.gov/atclicense/

Bookmark this above application link and use it to access the ATC Online System!

This login page will display →



Enter the email and password you just registered through the State of Missouri account.

Once logged in, you will be able to claim you licenses. **See STEP 2:** Claim License Process instructions.